

Provincial Overdose Emergency Monthly Situational Report – February 2018

This report covers the Fraser Health region. Availability of data varies by source. All data are preliminary and subject to change as additional information is received.

Illicit Drug Overdose Deaths: There were more overdose deaths in January (n=31) compared to December (n=26). Overdose deaths in January 2018 were 31% lower than the first month of 2017 but 11% higher than the first month of 2016. In the first month of 2018, fentanyl was detected in 74% of illicit drug overdose deaths in Fraser Health. Fentanyl-detected illicit drug deaths in January 2018 were 9% lower than in 2017.

Suspected Overdose Events treated in Emergency Departments: There was a slight decrease in the number of suspected overdose events seen in Fraser Health Emergency Departments between January and February 2018.

Suspected Overdose Events attended by paramedics: BC Ambulance responded to similar numbers of suspected overdoses in January 2018 compared to December 2017 (423 vs. 428, respectively). Across Fraser Health, 27% of people treated for overdose declined transport to additional health services.

Take Home Naloxone: 374 new sites have joined since April 2016, bringing the total number of Take Home Naloxone sites in Fraser Health to 400. There were 13,807 kits dispensed from January to December 2017.

Please visit <u>fraserhealth.ca/overdose</u> to learn more about the Overdose Public Health Emergency and to find out where to obtain naloxone.

Illicit Drug Overdose Deaths – Fraser Health Region

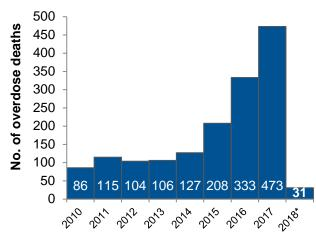
<u>Data Source</u>: BC Coroner Service (additional details below). Preliminary data, numbers subject to change.

Overdose deaths within Fraser Health increased sharply in 2015 (Figure 1) and continue to be higher than historical levels. In Fraser Health, there were 31 overdose deaths in January 2018 (Appendix – Figure 2).

- In January 2018, the annualized rate, per 100,000, of overdose deaths was lower in Fraser Health (20.2) compared to B.C. (30.8).
- In Fraser Health, overdose deaths during January 2018 were 31% lower compared to the same month in 2017, but 11% higher than in January 2016.
- In January 2018, the highest rate of death was among persons 19-29 years of age. Males accounted for 74% of all overdose deaths.
- In 2018, according to the BC Coroners Service, 82% of overdose deaths in Fraser Health happened inside,

- with 71% in private residences; 13% occurred outside on sidewalks, streets, vehicles, parks, etc.
- Fentanyl was detected in 74% of overdose deaths in the region in 2018, compared to 82% in 2017 and 63% during 2016.

Figure 1. Number of illicit drug overdose deaths within Fraser Health.



Data Source: BC Coroner Service.



Emergency Department – Suspected Overdose Events

<u>Data Source</u>: Fraser Health Emergency Departments (Additional details below). Preliminary data, numbers subject to change.

During February 2018, there was a slight decrease in the number of suspected overdose events seen at Fraser Health Emergency Departments (EDs). There were 309 suspected overdose events in February compared with 316 events in January 2018 (Appendix – Figure 3).

From January to February 2018:

- There were 625 suspected overdose events seen at Fraser Health EDs (Appendix – Table 2).
- The majority of suspected overdose events were among males (71%), and the highest numbers of events were among those 19-29 years old (31%), followed by those 30-39 years old (27%), and 40-59 years old (27%). Males aged 19-59 accounted for 63% of all suspected overdose events.
- Opioids were associated with 67% of the suspected overdose events. This is likely an underestimate due to patients and clinicians being uncertain of the exact composition of the substances consumed.
- 10% of the patients with a suspected overdose were admitted to hospital.

BC Ambulance – Suspected Overdose Events

<u>Data Source</u>: Patient Care Reports, BC Ambulance, BC Emergency Health Services (Additional details below). Preliminary data, numbers subject to change.

Preliminary data on suspected overdose events attended by BC Ambulance to the end of January 2018.

In January 2018, paramedics attended 423 suspected overdose events within Fraser Health region, compared to 428 events during December 2017 (Appendix – Figure 4 and Table 3). These numbers will likely increase as additional data are received.

The age and sex profile of suspected overdose events were similar to trends seen in Emergency Departments. The majority of the events were among males (73%) and those aged 19-39 years (53%).

In January 2018:

- 73% of suspected overdose events resulted in the patient being transported to a hospital.
- Paramedics administered naloxone during 106 (25%) overdose events; additional naloxone may have been given by other first responders and by community members before paramedics arrived at the scene.
- Home/residence (46%) and street/highway (30%) were the most common locations where paramedics attended suspected overdose events.

Naloxone Distribution

<u>Data Source</u>: BC Take Home Naloxone Program, BC Centre for Disease Control, data extracted March 15, 2018.

Since the declaration of the overdose emergency in April 2016, Fraser Health has worked hard to expand the number of sites distributing Take Home Naloxone (THN) kits.

Between April 2016 and February 2018, 374 new sites were added, bringing the total number of sites to 400.

Furthermore, 161 community sites in the region have registered to receive naloxone boxes for in-facility overdose response.

Between January and December of 2017, there were 13,807 THN kits dispensed in Fraser Health. During 2016, 4,335 THN kits were dispensed within Fraser Health.

Naloxone is available in British Columbia without a prescription. Take Home Naloxone (THN) kits and training are available **at no cost** for community members at risk of overdose and those likely to witness an overdose. Eligible community members can access THN kits and training through approved THN distribution sites across the Fraser Health region. Visit <u>fraserhealth.ca/overdose</u> to find out where you can get a THN kit and training.

Additional Information

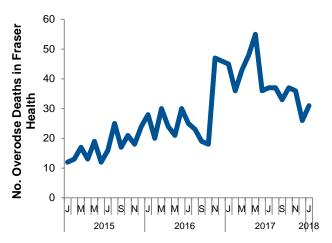
For more information on the Overdose Public Health Emergency, what you can do and Fraser Health's response, go to http://www.fraserhealth.ca/overdose.



Appendix: Data

Overdose Deaths

Figure 2. Monthly illicit drug overdose deaths within Fraser Health.



Data Source: BC Coroner Service. Preliminary data, numbers subject to change.

Table 1: Illicit drug overdose deaths within Fraser Health.

	Deaths Jan 2018	Projected Deaths 2018*	Deaths 2017	% Change (2018* vs. 2017)
ВС	125	1,500	1,422	5
Fraser Health [^]	31	372	468	-21
Surrey	14	168	173	3
Maple Ridge	-	-	33	-
Abbotsford	-	-	48	-
Langley (City+ Township)	-	-	33	-
Burnaby	-	-	38	-
Chilliwack	-	-	23	-
Coquitlam	-	-	29	-
New Westminster	-	- -	22	-
Other communities	-	-	69	-

[^] BC Coroner assigns location based on location of injury (i.e. overdose) and if that is missing, location of death.

Data source: BC Coroner Service. Preliminary data, numbers subject to change.

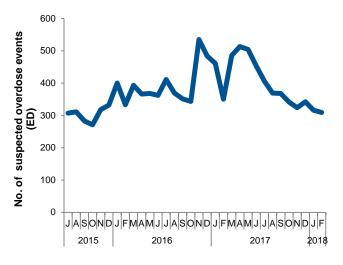
⁻ Data not yet available

^{*} Projected based on available months in 2018.



Suspected Overdose Visits to Emergency Department

Figure 3. No. of suspected overdose events seen at Fraser Health Emergency Departments.



Data Source: Fraser Health Emergency Departments

Table 2. Suspected overdose events presenting at Fraser Health Emergency Departments.

Community^	No. events Feb 2018 (Avg. past 12 months~)	No. events 2018 Jan-Feb (Rate per 100,000*)	No. events 2017 (Rate per 100,000)
Abbotsford	19 (36.7)	64 (321)	477 (399)
Agassiz- Harrison	<5 (<5)	<5 (146)	28 (341)
Burnaby	22 (25.7)	42 (119)	317 (150)
Chilliwack	20 (31.3)	43 (312)	394 (476)
City of Langley	8 (11.3)	16 (428)	162 (721)
Coquitlam	13 (15.3)	34 (170)	176 (146)
Delta	8 (10.6)	19 (129)	119 (134)
Норе	<5 (<5)	<5 (368)	22 (337)
Maple Ridge	11 (22.9)	27 (232)	305 (437)
Mission	7 (12.2)	14 (229)	149 (405)
New Westminster	13 (12.5)	23 (208)	161 (243)
Pitt Meadows	<5 (<5)	<5 (114)	44 (278)
Port Coquitlam	11 (10.5)	19 (227)	128 (255)
Port Moody	<5 (5.1)	7 (148)	70 (247)
Surrey	133 (138.0)	229 (314)	1,684 (384)
Township of Langley	6 (13.2)	16 (97)	159 (161)
White Rock	<5 (<5)	6 (195)	59 (320)
Non-Fraser Residents	26 (36.5)	57 (n/a)	463 (n/a)
Fraser Health	309 (394.3)	625 (246)	4,917 (322)

[^] Community based on reported residential address. Homeless people assigned to the community where Emergency Department was located.

Restricted to those 13 years of age or older. Population estimates for 2016 are used effective the September 2017 report.

^{*} Rate annualized based on available months for 2018.

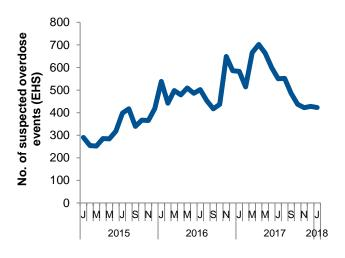
[~] Average of past 12 months, including the current month. Counts under five reported as <5 as they are potentially identifiable.



Suspected Overdose Events attended by BC Ambulance

Data on suspected overdose events attended by BC Ambulance are current to the end of January 2018.

Figure 4. No. of suspected overdose events attended by BC Ambulance service within Fraser Health Region.



Data Source: Patient Care Records data from BC Emergency Service. Preliminary data, numbers subject to change.

Table 3: Suspected overdose events attended by BC Ambulance service within Fraser Health Region.

Community of event^	No. events Jan 2018 (Avg. past 12 months~)	No. events 2018 YTD (Rate per 100,000*)	No. events 2017 (Rate per 100,000)
Abbotsford	49 (53.0)	49 (492)	645 (539)
Agassiz-Harrison	<5 (<5)	<5 (146)	36 (438)
Burnaby	21 (44.4)	21 (119)	557 (264)
Chilliwack	36 (38.8)	36 (522)	472 (570)
City of Langley	8 (21.5)	8 (428)	285 (1,269)
Coquitlam	42 (29.0)	42 (419)	332 (276)
Delta	21 (17.4)	21 (284)	202 (228)
Норе	<5 (<5)	<5 (184)	38 (582)
Maple Ridge	24 (32.4)	24 (413)	407 (583)
Mission	13 (17.1)	13 (424)	202 (550)
New Westminster	13 (23.7)	13 (236)	297 (449)
Pitt Meadows	<5 (<5)	<5 (152)	57 (360)
Port Coquitlam	9 (13.9)	9 (215)	168 (334)
Port Moody	0 (<5)	0 (n/a)	48 (169)
Surrey	165 (210.4)	165 (452)	2,591 (591)
Township of Langley	14 (17.9)	14 (170)	223 (226)
White Rock	<5 (<5)	<5 (260)	43 (233)
Fraser Health	423 (536.9)	423 (332)	6,603 (432)

Please note: Numbers for the most recent month are likely an underestimate and will increase as entry of BC Ambulance Patient Care Forms is completed.

Restricted to those 13 years of age or older. Population estimates for 2016 are used effective the September 2017 report.

[^] Community based on location where the paramedics attended to the suspected overdose event

[~] Average of past 12 months, including the current month.

^{*} Rate annualized based on available months for 2018

Counts under 5 reported as <5 as they are potentially identifiable.



Notes on Data Sources

Please note that numbers in this report are likely an underestimate. This is because first responders (fire, police or paramedics) are not called to all overdose events, not all events are seen at emergency departments and the algorithms used to detected events do not capture all overdoses.

BC Coroner Service

Coroner numbers are preliminary and subject to change as investigations are finalized. Coroner assigns location to events based on location of overdose and location of death. The Coroner's fentanyl overdose report is one month behind overdose deaths reports due to additional time needed for fentanyl testing. Currently, the BC Coroner service combines numbers for City of Langley and Township of Langley.

The coroner illicit drug category includes street drugs (heroin, cocaine, MDMA, methamphetamine, etc.), medications that may not have been prescribed to the deceased, combinations of the above with prescribed medications, and origin of drug not known. Additional information can be found in BC Coroner reports http://www2.gov.bc.ca/gov/content/safety/public-safety/death-investigation/statistical-reports.

Fraser Health Emergency Department Data

Fraser Health Overdose Surveillance system is a dynamic syndromic surveillance system which captures suspected overdose events among those 13 years of age or older. These are suspected events and not confirmed cases. These numbers may change as data entry is finalized. The suspected overdose events include those associated with opioids, stimulants, hallucinogens, and unspecified substances. Events were identified based on physician's discharge diagnosis, patient's stated complaint, chief complaint code assigned at triage, and nursing notes associated with the chief complaint. Locations are assigned based on reported residential postal code.

BC Ambulance

Fraser Health receives weekly data from BC Ambulance, BC Emergency Health Services (EHS) via the BC Centre for Disease Control. Data are based on Patient Care Forms completed by paramedics for each event they attend. The data on the most recent cases is delayed by a few weeks due to time needed for collection, transmission, and entry of the information. Patient Care Forms are completed for more than 90% of the events attended by paramedics. These are suspected overdose events and not confirmed cases. These numbers many change as data entry is finalized.

Suspected overdose events are identified based on naloxone administration, provisional impression of 911 dispatch, and provisional impression of the paramedics. We remove events suspected of not being overdose events and those associated primarily with alcohol. Locations are assigned based on latitude and longitude of the location where ambulance was dispatched. In addition to ambulance, other services (police, fire, community organizations, etc.) may also be present during an overdose response in the community.